Feature Extraction using Downsampling for Person Re-identification with Low-resolution Images

Masashi Nishiyama^{©a}, Takuya Endo and Yoshio Iwai^{©b} Graduate School of Engineering, Tottori University, Tottori, Japan

Keywords: Person Re-identification, Low-resolution Images, Low-frequency Components, Downsampling.

Abstract:

We investigate whether a downsampling process of high-resolution pedestrian images can improve person reidentification accuracy. Generally, deep-learning and machine-learning techniques are used to extract features that are unaffected by image resolution. However, it requires a large number of pairs of high- and low-resolution images acquired from the same person. Here, we consider a situation in which these resolution pairs cannot be collected. We extract features from low-resolution pedestrian images using only a simple downsampling process that requires no training resolution pairs. We collected image resolution datasets by changing the focal length of the camera lens and the distance from the person to the camera. We confirmed that the person re-identification accuracy of the downsampling process was superior to that of the upsampling. We also confirmed that the low-frequency components corresponding to the output of the downsampling process contain many discriminative features.

1 INTRODUCTION

There is a need for a person re-identification system that covers wide areas using surveillance cameras installed at various locations to track people. This system is expected to search for the routes of lost children and suspicious persons to make society safe and secure. The key task in designing a person re-identification system is to determine how to extract the features that represent the personal characteristics from pedestrian images. To do this, various existing methods (Zhong et al., 2017; Zheng et al., 2015) have been proposed. When extracting features, existing methods perform better if they acquire high-resolution (HR) pedestrian images containing many personal characteristics. In general, HR images increase the probability of successful identification. However, the resolution of pedestrian images obtained from surveillance cameras is not always high; it varies dynamically depending on the camera settings, such as the camera lens and camera position. When pedestrian images are acquired at low resolution, it becomes difficult to stably extract features that correctly represent the characteristics of the individuals. This causes the person re-identification accuracy to decrease.

a https://orcid.org/0000-0002-5964-3209 b https://orcid.org/0000-0003-2248-4563 To overcome the problem caused by low-resolution (LR) pedestrian images, existing methods (Jing et al., 2015; Wang et al., 2016; Zheng et al., 2018; Jiao et al., 2018) take into account resolution variation at the feature extraction process for person re-identification. These existing methods use a learning-based approach in which pairs of HR and LR images of the same person are used as training samples for deep-learning and machine-learning techniques. They promise to improve person re-identification accuracy by extracting features that are less affected by the resolution variation. However, the learning-based approach frequently requires the preparation of a large number of HR and LR image pairs, and their collection is very labor-intensive.

Our challenge is to determine whether the accuracy of person re-identification can be improved when there are no HR and LR training image pairs of the same individual. Instead of a learning-based approach that requires a large number of training samples, we exploit a resampling approach. Our approach has the advantage that it can be applied in cases where training samples consisting of pairs of HR and LR images cannot be collected. There are two types of resampling processes: upsampling to match the size of the HR target images and downsampling to match the size of the LR query images. We experimentally demonstrated which process is more suitable for improv-

ing person re-identification accuracy. We confirmed that the downsampling process obtained significantly higher person re-identification accuracy than the upsampling process. We also confirmed that the low-frequency components corresponding to the output of the downsampling process contain informative features on the publicly available CUHK01 dataset.

2 RELATED WORK

We first review a survey paper (Wang et al., 2014) focusing on image resolution in the field of face recognition, where the purpose is relevant to our paper. The survey paper states that two approaches exist to deal with face recognition problems caused by low resolution. In the first approach (Shi and Jain, 2019), a feature space that is less affected by resolution variation is designed, and the recognition process is performed in that feature space. In the second approach (Zou and Yuen, 2011), LR images are converted to HR images, and the recognition process is performed in an HR feature space. In especial, some researchers (Aghdam et al., 2019; Hennings-Yeomans et al., 2008) discussed the suitable resolutions for face recognition. However, these related studies did not treat the case of person re-identification. Recently, several existing methods employing the first and second approaches have also been proposed for person re-identification.

Using the first approach, the existing methods (Jing et al., 2015; Wang et al., 2016) have been proposed to design a feature space that is less sensitive to resolution variation for person re-identification. They exploit learning-based methods to design feature spaces that are not easily affected by resolution variations using deep-learning or machine-learning techniques with pairs of HR and LR images of the same person. Using the second approach for person re-identification, the existing methods (Zheng et al., 2018; Jiao et al., 2018) have been proposed. To convert LR images to HR images, they exploit super-resolution techniques, which incorporate deep-learning models trained from the same person's resolution image pairs.

In both approaches, if we prepare a large number of training samples of resolution image pairs, we can expect to increase the accuracy of the person re-identification substantially. However, collecting a large number of training samples of resolution image pairs is very laborious and costly. In this paper, we aim to improve the accuracy using a resampling approach in which only preprocessing is applied to pedestrian images instead of a learning-based approach in which training samples are required.

3 EFFECT OF IMAGE DOWNSAMPLING

3.1 Image Resampling Methods

The resolution of pedestrian images in person reidentification systems varies in both the query samples and target samples. To simplify the problem setup, we assume that HR pedestrian images are given to target samples and LR pedestrian images are given to query samples. Under this assumption, we evaluate whether the pedestrians in the query and target samples are identical or not. We compare person re-identification accuracy using the following two resampling processes:

- C_d: We perform *downsampling* on the HR target images to match the size of the LR query images. Then, we identify the original LR query images using the downsampled HR target images.
- C_u: We perform *upsampling* on the LR query images to match the size of the HR target images. Then, we identify the upsampled LR query images using the original HR target images.

We use bilinear interpolation for C_d and a superresolution convolutional neural network (SR-CNN) (Dong et al., 2015) for C_u .

3.2 Factors Reducing the Resolution of Pedestrian Images

To evaluate the person re-identification accuracy using the resampling process, it is necessary to collect a dataset of pedestrian images consisting of query and target samples. To determine a dataset collection strategy, we considered the factors that cause a decrease in resolution in various camera settings. Typical factors are represented by the parameter changes in the camera lens and camera positions. Each factor is described in detail below.

We consider the influence of the camera lens on the resolution. The performance of camera sensors has improved remarkably in recent decades, and the majority of camera sensors have a large number of pixels. Thus, images acquired from cameras usually have high resolution. However, a single surveillance camera covers a wide field of view, and the resolution of an image of an individual pedestrian is often low. Furthermore, the resolution of the pedestrian image decreases when the focal length of the camera lens is small, even if the number of pixels of the camera sensor is large. For example, the resolution becomes low when a wide-angle lens with a short focal length is attached.

Next, we consider the influence of the camera position on resolution. The position of a camera varies depending on the purpose of the surveillance systems. For example, to monitor a specific point, such as the door to a train, the cameras are placed close to passengers who are entering the train. To monitor a large space, such as an airport lobby, the cameras are placed so that they have a wide view that is far away from people. Assuming that the camera lenses are identical, the resolution is high when the distance between the camera and the person is small. In contrast, the resolution is low when this distance is large.

In the following, we describe two sets for evaluating person re-identification accuracy: one in which the focal length of the camera lens changes and another in which the distance between the person and camera changes.

3.3 Data Collection of LR Pedestrian Images

3.3.1 Focal Length Change Dataset

Figure 1 shows the camera setting used when the focal length of the camera lens was changed. We set the focal length to 135 mm, 70 mm, 35 mm, and 18 mm and acquired query pedestrian images for each setting. The average sizes of the pedestrian images were (58.3,186.3), (31.3,100.5), (15.4,49.5), and (7.2,24.2) pixels, respectively. We used a focal length of 135 mm, to acquire the target pedestrian images at a different time. The camera (Sony $\alpha 6300$ with E 18-135mm F3.5-5.6 OSS) was placed at a height of 167.3 cm above the floor. The distance from the person to the camera was fixed at 15 m. The images were acquired at five different indoor locations unaffected by ambient light. Twenty subjects (17 men and three women) participated.

3.3.2 Distance Change Dataset

Figure 2 shows the camera setting used when the distance from the camera to the person was changed. We set the distance to 5 m, 10 m, 15 m, 20 m, and 25 m and again acquired the query pedestrian images for each setting. The average sizes of the pedestrian images were (59.2, 192.9), (29.2, 94.7), (19.6, 62.4), (14.3, 46.7), and (11.7, 37.1) pixels, respectively. We used a distance of 5 m to acquire the target pedestrian images at a different time. The camera (Logicool HD Pro Webcam C920r) was placed at a height of 167.3 cm above the floor. To keep the lighting on the person constant, we fixed the person's standing position and moved the camera position. The images were ac-

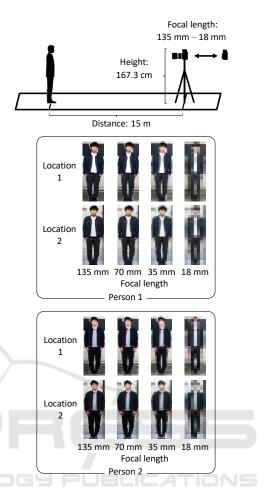


Figure 1: Camera setting when the focal length of the camera lens is changed.

quired at five different indoor locations. Twenty subjects (17 men and three women) participated.

3.4 Accuracy of Person Re-identification

We performed the downsampling C_d and upsampling C_u described in Section 3.1 to pedestrian images as preprocessing before feature extraction. We extracted features using co-occurrence attributes proposed by (Nishiyama et al., 2016). Co-occurrence attributes are represented by combinations of physical and adhered human characteristics (e.g., a man wearing a suit, a 20-something woman, or a woman with long hair who is wearing a skirt). To increase the accuracy, we applied the large margin nearest neighbor (LMNN) (Weinberger and Saul, 2009), which is a kind of metric learning technique. We used the CUHK01 dataset (Li et al., 2012) as training samples only for the metric learning. We applied the

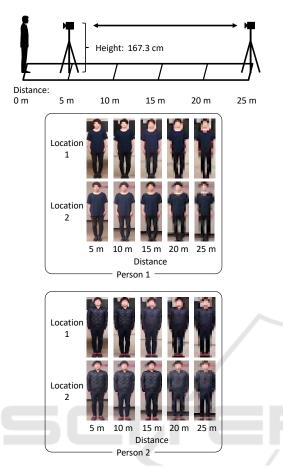


Figure 2: Camera setting when the camera–person distance is changed.

nearest neighbor approach using Euclidean distance to compute distances between the query and target features. We used the first matching rate (Rank-1), which measures a correct hit between the person in the query sample and one of the target samples. We computed the average and the standard deviation of first matching rate from the five locations included in each dataset.

We evaluated the person re-identification accuracy on the dataset with varying camera lens focal lengths. Figure 3 shows the average and the standard deviation of first matching rate of person re-identification when C_d and C_u were applied in the focal length dataset. We see that C_d , which downsamples to the size of the LR query samples, improves the person re-identification accuracy better than C_u , which upsamples to the size of the HR target samples.

Next, we evaluated the person re-identification accuracy on the dataset with varying distances from the person to the camera. The experimental conditions were the same as those in the above evaluation except for the dataset. Figure 4 shows the average and

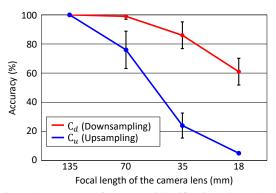


Figure 3: Accuracy of person re-identification when changing the focal length of the camera lens.

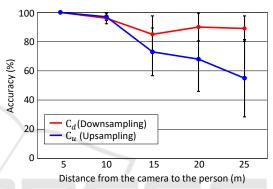


Figure 4: Accuracy of person re-identification when changing the camera-person distance.

the standard deviation of first matching rate of person re-identification when C_d and C_u were applied in the distance change dataset. Similar to the above results, we see that downsampling C_d obtains better accuracy than C_u .

We believe that downsampling C_d is more suitable as a preprocessing technique for person reidentification than upsampling C_u in both the datasets, where the resolution is reduced by the focal length of the camera lens and the distance from the camera to the person.

4 ANALYSIS OF DOWNSAMPLING ON PERSON RE-IDENTIFICATION

4.1 Overview

The downsampling process improves the person reidentification accuracy more than the upsampling process, as described in Section 3.4. Here, we use spatial frequency analysis to further investigate why the downsampling process increases the accuracy.




Figure 5: Visualization of pedestrian images consisting of high-frequency and low-frequency components on the CUHK01 dataset.

We assume that an HR image can be separated into low-frequency components and high-frequency components. In particular, we consider that the low-frequency components of an HR image correspond to an LR image. In this experiment, we investigate how person re-identification accuracy varies when using the following three images:

 F_a : Images containing *all* frequency components.

 F_l : Images containing *low-frequency* components.

 F_h : Images containing *high-frequency* components.

We use pseudo HR images upsampled from LR images with the SRCNN as the query samples. The target samples are the original HR images. We consider that F_a corresponds to C_u with upsampling in Section 3.1, and F_l corresponds to C_d with downsampling.

4.2 Experimental Conditions

We performed image degradation simulations using a model where HR pedestrian images were used to create various LR images. This model synthesized the LR query samples \mathbf{g}^q using the following equation:

$$\mathbf{g}^q = \mathbf{BH}\mathbf{f}^q + \mathbf{n} \tag{1}$$

where $\bf B$ is the downsampling process, $\bf H$ is the blur process, $\bf f^q$ is the original HR query samples, and $\bf n$ is noise. We assumed that $\bf B$ and $\bf H$ are shift-invariant. Specifically, $\bf B$ represents bilinear interpolation, $\bf H$ Gaussian blur, and $\bf n$ white Gaussian noise.

We used the CUHK01 dataset (Li et al., 2012), consisting of 971 pedestrians. We assigned pedestrian images acquired at different times to the query and target. We evaluated 971 query samples and 971

target samples. The size of all pedestrian images was normalized to (60,160) pixels. To generate the LR query samples \mathbf{g}^q using Eq. (1), we set the image sizes to (30,80), (24,64), (18,48), (12,32), and (6,16) pixels. We also generated upsampled LR query samples $\mathbf{g}^{q\uparrow}$ with a size of (60,160) pixels from \mathbf{g}^q using the SRCNN. The size of the target samples was (60,160) pixels.

We separated $\mathbf{g}^{q\uparrow}$ into high-frequency and low-frequency components in the frequency domain using a discrete Fourier transform. Then, each component was transformed into an image in the spatial domain using an inverse discrete Fourier transform. We set the boundary between the low-frequency and high-frequency components to match the resolution of each pedestrian image. We created images $\mathbf{g}_h^{q\uparrow}$ containing only high-frequency components computed from $\mathbf{g}^{q\uparrow}$ and images $\mathbf{g}_l^{q\uparrow}$ containing only low-frequency components. We also created images \mathbf{f}_h^q containing only high-frequency components of the original HR image \mathbf{f}_l^q and images \mathbf{f}_l^q containing only low-frequency components.

Figure 5 shows a visualization of the highfrequency and low-frequency component images. We used a size of \mathbf{f}^q and $\mathbf{g}^{q\uparrow}$ with (60, 160) pixels. Image $g^{q\uparrow}$ was upsampled from g^q with (6,16) pixels. We mapped the range of pixel values from [-128, 128] to [0,255] to visualize high-frequency components because the high-frequency components can take positive or negative values. When we focus on the highfrequency components, we see that the edges of the face and the pattern of the clothing occur in the highfrequency components f_h^q of the original images. In contrast, some weak edges occur around the pedestrian's contour in the high-frequency images $\boldsymbol{g}_h^{q\uparrow}$ upsampled using the SRCNN. We also see that the appearances of the pedestrians are similar in the lowfrequency image f_1^q computed from the original image and the low-frequency image $\mathbf{g}_{l}^{q\uparrow}$ computed from $g^{q\uparrow}$ upsampled using the SRCNN.

4.3 Accuracy of Person Re-identification on the CUHK01 Dataset

To perform person re-identification, we used the following methods:

- CA: LMNN with the co-occurrence attributes described in (Nishiyama et al., 2016) (We explained the CA method in Section 3.4).
- SL: CNN with softmax cross entropy loss with label smoothing regularizer described in (Szegedy

et al., 2016; Szegedy et al., 2016).

- TL: CNN with triplet loss described in (Hermans et al., 2017).
- OS: Omni-Scale Network (OSNet) described in (Zhou et al., 2019).

We used 486 randomly selected pedestrians for training the LMNN metric matrix of the CA method from the CUHK01 dataset. The remaining 485 pedestrians in this dataset were used for the query and target samples of the CA method. We used the same pedestrian images employed in the CA method for the query and target samples of the the SL, TL, and OS methods. The backbone network of the SL and TL methods was ResNet50 (He et al., 2016). We used the Torchreid implementation (Zhou and Xiang, 2019) with training samples of the Market-1501 dataset (Zheng et al., 2015) for the SL, TL, and OS methods.

Table 1 shows the person re-identification accuracy using the CA, SL, TL, and OS methods on the CUHK01 dataset. We see that F_l with low-frequency component images $\mathbf{g}_{l}^{q\uparrow}$ is superior to \mathbf{F}_{a} with $\mathbf{g}^{q\uparrow}$ and F_h with $g_h^{q\uparrow}$ for all the methods. In the case of F_h with only high-frequency component images, no accuracy could be obtained at all. Figure 6 shows the receiver operating characteristic (ROC) curves when using the F_a , F_l , and F_h conditions with the CA and OS methods. We used $\mathbf{g}^{q\uparrow}$ upsampled from \mathbf{g}^{q} with (18,48) pixels. We see that F_l is superior to F_a and F_h according to the ROC curves for both the CA and OS methods. We believe that the low-frequency components corresponding to the output of the downsampling process yields promising results regardless of the design of the person re-identification method.

Furthermore, we also checked the performance of the downsampling C_d with bilinear interpolation and upsampling Cu with SRCNN, as described in Section 3.1. We used \mathbf{g}^q in C_d and $\mathbf{g}^{q\uparrow}$ in C_u . In the case of the CA method, the accuracy of C_d were 76.2% with (30,80) pixels, 75.1% with (24,64) pixels, 74.5% with (18,48) pixels, 70.4% with (12,32) pixels, and 56.6% with (6,16) pixels. Those of C_u were 70.9%, 70.4%, 11.9%, 2.6%, and 0.5%, respectively. Next, in the case of the OS method, the accuracy of C_d were 93.5% with (30,80) pixels, 89.7% with (24,64) pixels, 72.6% with (18,48) pixels, 34.0% with (12,32) pixels, and 25.7% with (6,16) pixels. Those of C_u were 78.7%, 76.8%, 69.7%, 52.3%, and 19.0%, respectively. We confirmed that downsampling C_d obtains significantly better accuracy than upsampling C_u on the CUHK01 dataset. We believe the effectiveness of downsampling appears in this experiment as well as in the results in Section 3.4.

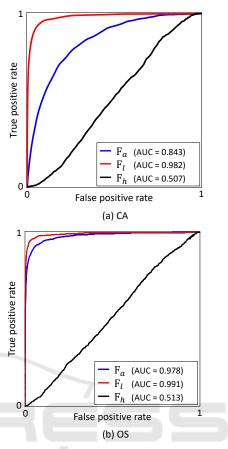


Figure 6: ROC curves when using the F_a , F_l , and F_h conditions on the CUHK01 dataset. We checked the area under the curve (AUC).

4.4 Evaluation of Different Super-resolution Techniques

We evaluated the person re-identification accuracy using existing super-resolution techniques SR-CNN (Dong et al., 2015), ESRGAN (Wang et al., 2018), and USRNet (Zhang et al., 2020) as upsampling processes. We also evaluated it using basic bilinear and bicubic interpolation techniques. The experimental conditions are the same as those described in Section 4.3 except for the upsampling techniques. To perform person re-identification, we used the OS method. Table 2 shows the person re-identification accuracy when using the bilinear, bicubic, SRCNN, ESRGAN, and USRNet techniques. We see that F_l obtained a higher accuracy than F_a and F_h regardless of which image interpolation technique was used. We believe that informative features for person re-identification are contained in the low-frequency components. Since F_l provides the same effect as C_d , we again confirmed the downsampling process obtains better accuracy than the upsampling process,

Table 1: Comparison of the accuracy of the F_a , F_l , and F_h methods when using the person re-identification methods CA, SL, TL, and OS on the CUHK01 dataset.

T	Et	I	A (C/)			
Image size	Feature	Accuracy (%)				
of \boldsymbol{g}^q		F_a with $g^{q\uparrow}$	F_l with $oldsymbol{g}_l^{q op}$	F_h with $\boldsymbol{g}_h^{q \uparrow}$		
(30, 80)	CA	70.9 ± 1.7	$\textbf{73.3} \pm \textbf{0.4}$	0.2 ± 0.0		
	SL	62.8 ± 1.0	$\textbf{65.2} \pm \textbf{0.7}$	0.2 ± 0.0		
	TL	49.6 ± 1.9	$\textbf{52.3} \pm \textbf{1.4}$	0.3 ± 0.1		
	OS	78.8 ± 1.0	$\textbf{88.2} \pm \textbf{0.4}$	0.2 ± 0.1		
(24, 64)	CA	70.4 ± 1.2	$\textbf{73.7} \pm \textbf{0.3}$	0.2 ± 0.0		
	SL	61.4 ± 0.7	$\textbf{64.3} \pm \textbf{1.9}$	0.1 ± 0.1		
	TL	48.0 ± 2.6	$\textbf{54.1} \pm \textbf{1.6}$	0.2 ± 0.0		
	OS	77.4 ± 1.5	$\textbf{87.7} \pm \textbf{0.3}$	0.2 ± 0.0		
(18, 48)	CA	11.9 ± 1.2	$\textbf{74.0} \pm \textbf{0.6}$	0.2 ± 0.0		
	SL	53.7 ± 0.5	$\textbf{56.3} \pm \textbf{0.9}$	0.4 ± 0.1		
	TL	44.1 ± 1.9	$\textbf{57.1} \pm \textbf{0.8}$	0.2 ± 0.0		
	OS	71.3 ± 2.1	$\textbf{83.3} \pm \textbf{0.6}$	0.3 ± 0.0		
(12, 32)	CA	2.6 ± 0.4	$\textbf{74.0} \pm \textbf{0.7}$	0.2 ± 0.0		
	SL	41.0 ± 0.7	$\textbf{50.9} \pm \textbf{1.9}$	0.2 ± 0.0		
	TL	37.2 ± 1.5	$\textbf{60.3} \pm \textbf{1.0}$	0.2 ± 0.0		
	OS	53.1 ± 0.5	$\textbf{70.8} \pm \textbf{0.9}$	0.2 ± 0.0		
(6, 16)	CA	0.6 ± 0.2	$\textbf{71.1} \pm \textbf{0.6}$	0.2 ± 0.0		
	SL	17.5 ± 0.4	$\textbf{52.6} \pm \textbf{1.3}$	0.4 ± 0.2		
	TL	26.8 ± 1.1	$\textbf{64.1} \pm \textbf{0.8}$	0.3 ± 0.1		
	OS	19.3 ± 0.7	$\textbf{60.6} \pm \textbf{1.5}$	0.3 ± 0.1		

Table 2: Comparison of the accuracy of the F_a , F_l , and F_h conditions using super-resolution techniques (SRCNN, ESRGAN, and USRNet) and basic interpolation techniques (Bilinear and Bicubic) on the CUHK01 dataset.

•				
Image size	Interpolation	/	Accuracy (%)	
of \boldsymbol{g}_a^q	technique	F_a with $\mathbf{g}_a^{q\uparrow}$	F_l with $\boldsymbol{g}_l^{q\uparrow}$	F_h with $\boldsymbol{g}_h^{q\uparrow}$
(30, 80)	Bilinear	76.8 ± 1.6	86.0 ± 0.9	0.2 ± 0.0
	Bicubic	75.8 ± 1.6	$\textbf{85.6} \pm \textbf{1.5}$	0.3 ± 0.1
	SRCNN	78.8 ± 1.0	$\textbf{88.2} \pm \textbf{0.4}$	0.2 ± 0.1
	ESRGAN	78.1 ± 1.2	$\textbf{88.5} \pm \textbf{0.6}$	0.4 ± 0.0
	USRNet	77.5 ± 1.5	$\textbf{86.8} \pm \textbf{1.3}$	0.3 ± 0.1
(24, 64)	Bilinear	70.4 ± 2.3	$\textbf{80.5} \pm \textbf{0.8}$	0.2 ± 0.0
	Bicubic	69.8 ± 2.6	$\textbf{82.4} \pm \textbf{0.4}$	0.3 ± 0.1
	SRCNN	77.4 ± 1.5	$\textbf{87.7} \pm \textbf{0.3}$	0.2 ± 0.0
	ESRGAN	75.9 ± 0.8	$\textbf{88.0} \pm \textbf{0.3}$	0.1 ± 0.1
	USRNet	73.7 ± 2.3	$\textbf{84.1} \pm \textbf{0.0}$	0.3 ± 0.0
(18, 48)	Bilinear	53.2 ± 2.5	61.7 ± 1.2	0.2 ± 0.0
	Bicubic	55.8 ± 1.6	69.1 ± 1.1	0.2 ± 0.0
	SRCNN	71.3 ± 2.1	$\textbf{83.3} \pm \textbf{0.6}$	0.3 ± 0.0
	ESRGAN	69.3 ± 0.4	$\textbf{85.9} \pm \textbf{0.7}$	0.5 ± 0.1
	USRNet	59.4 ± 1.1	$\textbf{71.9} \pm \textbf{0.1}$	0.2 ± 0.0
(12, 32)	Bilinear	29.4 ± 1.6	$\textbf{33.1} \pm \textbf{1.5}$	0.2 ± 0.0
	Bicubic	31.0 ± 1.6	$\textbf{42.3} \pm \textbf{1.7}$	0.2 ± 0.0
	SRCNN	53.1 ± 0.5	$\textbf{70.8} \pm \textbf{0.9}$	0.2 ± 0.0
	ESRGAN	62.7 ± 1.1	$\textbf{81.1} \!\pm \textbf{0.2}$	1.3 ± 0.2
	USRNet	32.5 ± 0.2	$\textbf{45.5} \pm \textbf{1.0}$	0.2 ± 0.0
(6, 16)	Bilinear	7.6 ± 0.1	$\textbf{18.2} \pm \textbf{0.5}$	0.2 ± 0.0
	Bicubic	8.1 ± 1.2	$\textbf{27.8} \pm \textbf{0.3}$	0.2 ± 0.0
	SRCNN	19.3 ± 0.7	$\textbf{60.6} \pm \textbf{1.5}$	0.3 ± 0.1
	ESRGAN	36.8 ± 1.8	$\textbf{57.6} \pm \textbf{1.2}$	1.3 ± 0.2
	USRNet	7.8 ± 0.7	$\textbf{30.8} \pm \textbf{1.4}$	0.3 ± 0.1

even when using super-resolution techniques and basic interpolation techniques.

5 CONCLUSIONS

We investigated whether the downsampling process, which does not require training samples of HR and

LR image pairs, obtains better person re-identification accuracy than upsampling. We collected datasets in two camera settings to evaluate the influence of resolution variations by changing the focal length of the camera lens and the distance from the camera to the person. The experimental results show that downsampling to match the size of LR images contributes significantly to obtaining high person re-identification

accuracy, in contrast to upsampling to match the size of HR images. We also compared the accuracy when using high-frequency and low-frequency components extracted from the upsampled LR images in simulation experiments. We confirmed that the low-frequency components, which correspond to down-sampled images, are likely to contain many informative features.

In future work, we intend to develop a resampling method for further increasing person reidentification accuracy and expand the evaluation on various datasets containing person appearances changes. We also need to analyze the relevance of our findings to the image generation process, such as optical systems in real environments.

REFERENCES

- Aghdam, O. A., Bozorgtabar, B., Ekenel, H. K., and Thiran, J. (2019). Exploring factors for improving low resolution face recognition. In *Proceedings of the IEEE/CVF Conference on Computer Vision and Pattern Recognition Workshops*, pages 2363–2370.
- Dong, C., Loy, C. C., He, K., and Tang, X. (2015). Image super-resolution using deep convolutional networks. *IEEE Transactions on Pattern Analysis and Machine Intelligence*, 38(2):295–307.
- He, K., Zhang, X., Ren, S., and Sun, J. (2016). Deep residual learning for image recognition. In *Proceedings of the IEEE Conference on Computer Vision and Pattern Recognition*, pages 770–778.
- Hennings-Yeomans, P. H., Baker, S., and Kumar, B. V. K. V. (2008). Simultaneous super-resolution and feature extraction for recognition of low-resolution faces. In 2008 IEEE Conference on Computer Vision and Pattern Recognition, pages 1–8.
- Hermans, A., Beyer, L., and Leibe, B. (2017). In defense of the triplet loss for person re-identification. *CoRR*, *abs/1703.07737*.
- Jiao, J., Zheng, W. S., Wu, A., Zhu, X., and Gong, S. (2018). Deep low-resolution person re-identification. In Proceedings of the Thirty-second Association for the Advancement of Artificial Intelligence Conference on Artificial Intelligence.
- Jing, X. Y., Zhu, X., Wu, F., You, X., Liu, Q., Yue, D., Hu, R., and Xu, B. (2015). Super-resolution person re-identification with semi-coupled low-rank discriminant dictionary learning. In *Proceedings of the IEEE* Conference on Computer Vision and Pattern Recognition, pages 695–704.
- Li, W., Zhao, R., and Wang, X. (2012). Human reidentification with transferred metric learning. In Proceedings of the Asian Conference on Computer Vision, pages 31–44.
- Nishiyama, M., Nakano, S., Yotsumoto, T., Yoshimura, H., Iwai, Y., and Sugahara, K. (2016). Person reidentification using co-occurrence attributes of physical and adhered human characteristics. In *Proceedings*

- of the International Conference on Pattern Recognition, pages 2085–2090.
- Shi, Y. and Jain, A. K. (2019). Probabilistic face embeddings. In *Proceedings of the IEEE International Conference on Computer Vision*, pages 6902–6911.
- Szegedy, C., Vanhoucke, V., Ioffe, S., Shlens, J., and Wojna, Z. (2016). Rethinking the inception architecture for computer vision. In *Proceedings of the IEEE Conference on Computer Vision and Pattern Recognition*, pages 2818–2826.
- Szegedy, C., Vanhoucke, V., Ioffe, S., Shlens, J., and Wojna, Z. (2016). Rethinking the inception architecture for computer vision. In *Proceedings of the IEEE Conference on Computer Vision and Pattern Recognition*, pages 2818–2826.
- Wang, X., Yu, K., Wu, S., Gu, J., Liu, Y., Dong, C., Qiao, Y., and Loy, C. C. (2018). Esrgan: Enhanced superresolution generative adversarial networks. In *Pro*ceedings of the European Conference on Computer Vision Workshops, pages 63–79.
- Wang, Z., Hu, R., Yu, Y., Jiang, J., Liang, C., and Wang, J. (2016). Scale-adaptive low-resolution person reidentification via learning a discriminating surface. In *Proceedings of the International Joint Conferences on Artificial Intelligence*, volume 2, page 6.
- Wang, Z., Miao, Z., Wu, Q. M. J., Wan, Y., and Tang, Z. (2014). Low-resolution face recognition: a review. *The Visual Computer*, 30(4):359–386.
- Weinberger, K. Q. and Saul, L. K. (2009). Distance metric learning for large margin nearest neighbor classification. *Journal of Machine Learning Research*, 10(Feb):207–244.
- Zhang, K., Gool, L. V., and Timofte, R. (2020). Deep unfolding network for image super-resolution. In *Proceedings of the IEEE Conference on Computer Vision and Pattern Recognition*, pages 3217–3226.
- Zheng, L., Shen, L., Tian, L., Wang, S., Wang, J., and Tian, Q. (2015). Scalable person re-identification: A benchmark. In *Proceedings of the IEEE International Conference on Computer Vision*, pages 1116–1124.
- Zheng, W., Mang, Y., Fan, Y., Xiang, B., and Shin'ichi, S. (2018). Cascaded sr-gan for scale-adaptive low resolution person re-identification. In *Proceedings of* the International Joint Conference on Artificial Intelligence, pages 3891–3897.
- Zhong, Z., Zheng, L., Cao, D., and Li, S. (2017). Reranking person re-identification with k-reciprocal encoding. In *Proceedings of the IEEE Conference on Computer Vision and Pattern Recognition*, pages 3652–3661.
- Zhou, K. and Xiang, T. (2019). Torchreid: A library for deep learning person re-identification in pytorch. *CoRR*, *abs/1910.10093*.
- Zhou, K., Yang, Y., Cavallaro, A., and Xiang, T. (2019). Omni-scale feature learning for person reidentification. In *Proceedings of the IEEE/CVF International Conference on Computer Vision*, pages 3701–3711.
- Zou, W. W. w. and Yuen, P. C. (2011). Very low resolution face recognition problem. *IEEE Transactions on Image Processing*, 21(1):327–340.